


Let's Learn about Safety

Activity Book








The U.S. Department of Transportation's
National Highway Traffic Safety Administration
and Chuggington have teamed up to help teach
families important traffic safety rules.





To learn more about safety and earn your safety badge, go to:



www.chuggington.com/safety







Brewster And Zephie Are Riding The Rails!

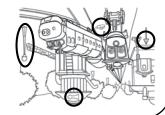
Do You See:

A Horn

A Sign


Rocks


A Light




School Bus Safety


Find 4 Things Wrong With This Picture. Circle Them, Then Color The Picture.








Color The Letters That Spell The Word SAFETY.





Buckle Up, Trainee!

12

Word Search

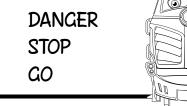
Find The SAFETY Words In The Puzzle Below.

CROSSWALK
CAR SEAT

EMERGENCY

SEAT BELT CAUTION

HELMET



EMERGENCY 3 K

_ M N O P Q R S T U V

WXYCABCDEFG

HIDANGERPQR

STUUWXYZHT*C*

SFATBFLTAMR

OPQIHTQTWX0

GABODEAGPIS

KOMNLELOSTS

VWXLSATMDEW

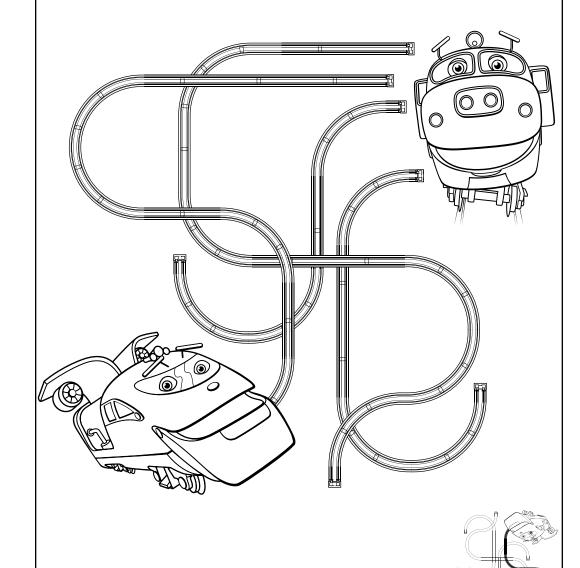
OHRRDSETEPA

RHAUVWXYZT


MCEFGHI3KL

Brewster Maze

Help Brewster Find His Way To Action Chugger!










What's Different?

It's Training Time! Find The Three Differences.





ANSWER: In the bottom picture, the tree is different, there is more grass, and a cloud is missing.



Match Time

What will make each activity safer?
















20

Dunbar Helps The Trainees Stay Safe.

Draw You And An Adult Crossing The Street Safely.







More Information On:

- Car Seats
- School Buses
- Walking
- Bicycles
- Seat Belts, \$ more

can be found on the National Highway
Traffic Safety Administration's
Parents Central website:

www.safercar.gov/parents







Think SAFE Ride SAFE! BE SAFE!

A TRAFFIC SAFETY PROGRAM



U.S. Department of Transportation National Highway Traffic Safety Administration